Submittal Summary



Fuji Electric Corp. of America (FECOA) Variable Frequency Drives – HVAC Systems

Submittal Summary Data Form – UL/NEMA 3R Basic Bypass Systems

Project:							
Architect:		Engineer:					
Contractor:	·····						
Submitted By:		Date:					
Tag #	Model	#	Unit Ratings (Voltage, HP, Rated Current)	_			
				-			
				_			
				_			
				_			

Standard Features

- UL/NEMA 3R enclosure
- Metallic enclosures to reduce radio frequency interference (RFI)
- Integral main disconnect with branch circuit protection, including a padlockable through-the-door operator handle mechanically interlocked with the enclosure door
- 3% AC line reactor provided as standard below 100HP to minimize harmonics and provide transient voltage protection
 for the drive, with the option of a 5% AC line reactor. At 100HP and above, a DC link reactor is provided, with the option
 for adding a 3% or 5% AC line reactor
- · Control power transformer with primary & secondary fusing
- Door mounted drive keypad with backlit LCD and LED displays for drive set-up, troubleshooting, local operation control, maintenance indication, and operational indication
- 0-10Vdc or 4-20mA customer supplied analog input for remote speed reference
- 0-10Vdc or 4-20mA analog output for indication (programmable)
- Common Run Input
- Enable/Safety Interlock Input
- Drive Run and Fault Status Outputs
- Built-in communications, user selectable between Modbus RTU, Metasys N2, or APOGEE FLN (P1), with additional communication drive options including; LonWorks, BACnet, DeviceNet, Profibus DP, and EtherNet
- 3 Contactor Bypass configuration includes drive isolation contactor as well as drive output and bypass contactors
- Mechanically & electrically interlocked drive output and bypass contactors
- Overload relay for motor thermal protection in bypass mode
- Door mounted operator controls and indication for "Power On", "Bypass Run" and "Motor Overload" (during bypass mode)
- Bypass Run Status Output
- UL/cUL Listed

Basic Bypass General Specifications

Environmental

Enclosure	Type 3R
Ambient Temperature	+14 to +104° F (-10 to +40° C)
- High Ambient with Optional Fan Package	+113°F (+45°C)
- Low Ambient with Optional Heater Package	-4°F (-20°C)
Storage Temperature	+5 to +140° F (-15 to +60° C)
Humidity	5% to 95% with no condensation
Altitude	0 to 3,300 ft. (1,000 m) without derating, derate output current
	by 1% for each additional 330 ft (100m)

Codes and Standards

UL, cUL Listed per UL508A

Conforms to applicable NEMA ICS, NFPA, & IEC standards

Electrical

Electrical	
Input Voltage; Nominal - Phase	208VAC, 230VAC, 460VAC - 3 Phase
Input Voltage; Tolerance, Unbalance	+/-10%, <u><</u> 3%
Input Frequency	60Hz +/-5%
Displacement Power Factor	<u>≥</u> 0.97
Output Voltage; Range - Phase	0 to maximum input voltage - 3 Phase
Output Frequency	0.1 to 120Hz
Motor Control Method	PWM drive output with V/F control, includes programmable
	"catch-a-spinning motor" function
PWM Switch Frequency	0.75 to 15kHz (2 to 25Hp for 208/230V and 2 to 30Hp for 460V)
• •	0.75 to 10kHz (30 to 60Hp for 208/230V and 40 to 100Hp for 460V)
	0.75 to 6kHz (125 to 200Hp for 460V)
Drive Overload Capacity	120% rated current for 1 min.
Motor Overload	Class 20 Protection (electromechanical/electronic)
Torque Boost	Programmable to provide additional starting torque if required
Speed Reference	0 to +10VDC, 4 to 20mA, or Keypad (programmable inverse
	operation for analog signals)
Speed Reference Resolution	Analog setting: 1/1000 of maximum frequency
	Keypad setting: 0.01Hz (99.99Hz or less)
Acceleration/Deceleration Time	0 to 3600 seconds, with four user selectable patterns
Jump Frequencies	Qty 3 programmable frequency set points with adjustable jump
	bandwidth of 0 to 30Hz
Output Signals	Qty 4: N.O. dry contacts rated 5A @ 230V max, functionality:
	Drive Run, Drive Fault, Bypass Run, & Damper Control
	Qty 1: 0 to 10VDC or 4 to 20mA, user selectable
	programmable analog signal
	l, c

Drawing Number Selection Matrix

UL/NEMA Type 3R Basic Bypass

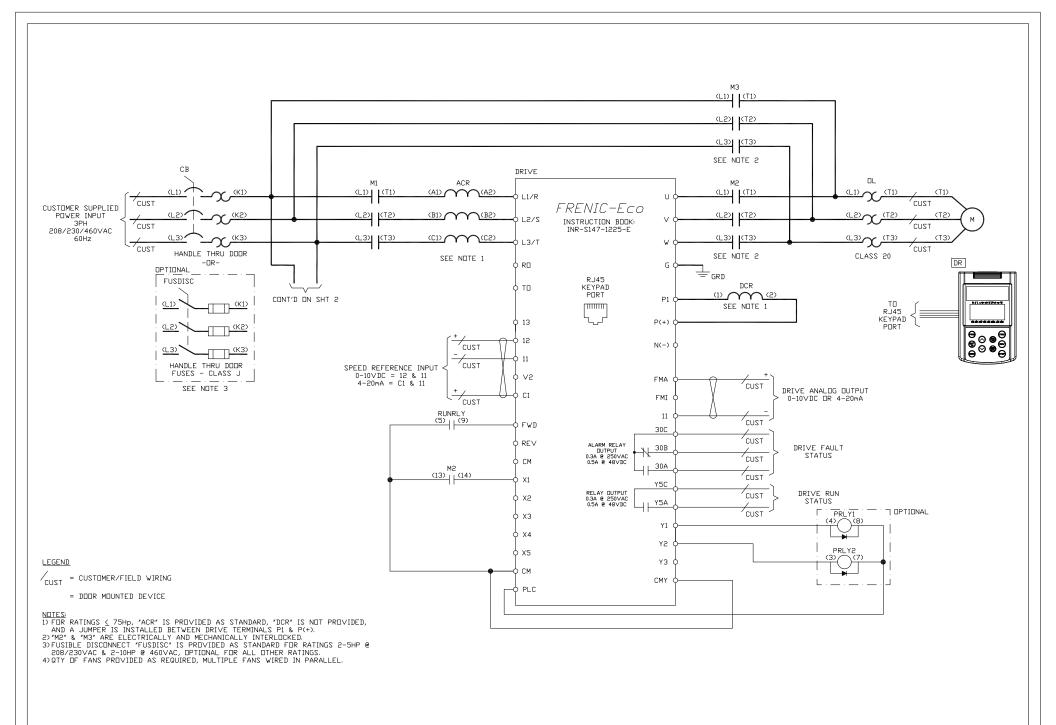
208/230V

HP	Current (A)	Electrical Drawing	Outline Drawing
2	7.5	ROA700060	ROA700051
3	10.6	ROA700060	ROA700051
5	16.7	ROA700060	ROA700051
7.5	25	ROA700060	ROA700052
10	31	ROA700060	ROA700052
15	47	ROA700060	ROA700052
20	60	ROA700060	ROA700053
25	75	ROA700060	ROA700053
30	88	ROA700060	ROA700054

460V

HP	Current (A)	Current (A) Electrical Drawing			
2	3.7	ROA700060	ROA700051		
3	5	ROA700060	ROA700051		
5	7.6	ROA700060	ROA700051		
7.5	11	ROA700060	ROA700051		
10	14	ROA700060	ROA700052		
15	22	ROA700060	ROA700052		
20	28	ROA700060	ROA700052		
25	34	ROA700060	ROA700053		
30	40	ROA700060	ROA700053		
40	54	ROA700060	ROA700053		
50	65	ROA700060	ROA700054		
60	80	ROA700060	ROA700054		
75	105	ROA700060	ROA700054		

Note: The electrical drawing contains two sheets, be sure to include both sheets for submittal.





DESCRIPTION: FRENIC-EcoPAK, BASIC BYPASS TYPE 3R

2 - 30Hp @ 208/230VAC

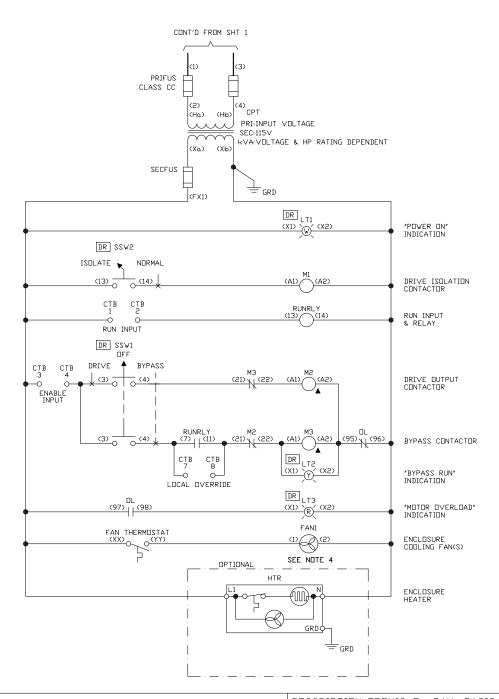
2 - 75Hp @ 460VAC

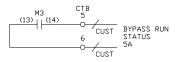
INSTRUCTION BOOK: FECA-IN-111

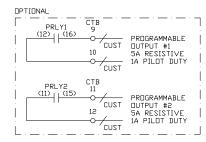
DRN.	BY:	DATE:
B. Gr	AYLE	04/18/11
REV.	REV. DATE:	REV. BY:
1	05/08/12	B. GAYLE

DWG. ND.:
R0A700060

SHT. 1 DF 2







Fuji	Ele	ectric
- J-		

DESCRIPTION: FRENIC-EcoPAK, BASIC BYPASS TYPE 3R

2 - 30Hp @ 208/230VAC

2 - 75Hp @ 460VAC

INSTRUCTION BOOK: FECA-IN-111

DRN.	BY:		DATE:
B. Gr	4YLE		04/18/11
REV.	REV.	DATE:	REV. BY:

R0A700060

SHT. 2 DF 2

DWG. N□.:


FRENIC-EcoPAK, UL/NEMA Type 3R Basic Bypass - Electrical Data

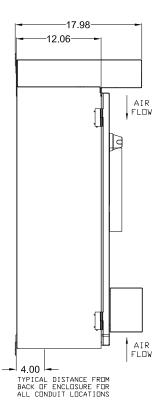
	D. t. I	D. C. I	0::4	0::4	0	E 21.1.		Fusible Disc.	Complete	DC R	eactor	3% AC Lir	ne Reactor	5% AC Lir	ne Reactor
Hp Rating	Rated Output Current	Rated Input Current	Circuit Breaker (CB) Amp Rating	Circuit Breaker (CB) AIC Rating	Complete Assembly AIC Rating w/ CB	Fusible Disconnect Amp Rating	Input Fuses Amp Rating	w/ Fuses AIC Rating	Assembly AIC Rating w/ Fusible Disc.	Part Number	Ratings Amps / Inductance	Part Number	Ratings Amps / Inductance	Part Number	Ratings Amps / Inductance
208/230V	AC, 60Hz,	3РН													
2	7.5	9.5	Se	e Fusible Discor	nnect	30	15	200k	5k	See 3% A	C Reactor	KDRA27L	10A / 1350uH	KDRA26H	10A / 2310uH
3	10.6	12.6	Se	e Fusible Discor	nnect	30	20	200k	5k	See 3% A	C Reactor	KDRA28L	12A / 971uH	KDRA28H	11A / 1570uH
5	16.7	18.7	Se	e Fusible Discor	nnect	30	30	200k	5k	See 3% A	C Reactor	KDRB22L	19A / 626uH	KDRB25H	17A / 1030uH
7.5	25	27	40	22k	5k	60	45	200k	5k	See 3% A	C Reactor	KDRB23L	25A / 434uH	KDRB26H	26A / 699uH
10	31	33	50	22k	5k	60	50	200k	5k	See 3% A	C Reactor	KDRD25L	34A / 342uH	KDRD21H	31A / 554uH
15	47	49	80	22k	5k	100	80	200k	5k	See 3% A	C Reactor	KDRD24L	48A / 220uH	KDRD22H	47A / 375uH
20	60	62	100	22k	5k	100	100	200k	5k	See 3% A	C Reactor	KDRD26L	62A / 172uH	KDRC22H	62A / 278uH
25	75	78	125	25k	5k	200	125	100k	100k	See 3% A	C Reactor	KDRC22L	80A / 138uH	KDRF28H	75A / 226uH
30	88	91	150	35k	10k	200	150	100k	100k	See 3% A	C Reactor	KDRF24L	100A / 116uH	KDRF25H	92A / 189uH
460VAC,	60Hz, 3PH														
2	3.7	4.7	Se	e Fusible Discor	nnect	30	8	200k	5k	See 3% A	C Reactor	KDRA1L	6.4A / 5790uH	KDRA1H	4A / 10300uH
3	5	6	Se	e Fusible Discor	nnect	30	10	200k	5k	See 3% A	C Reactor	KDRA2L	6A / 4270uH	KDRA2H	6A / 7290uH
5	7.6	8.8	Se	e Fusible Discor	nnect	30	15	200k	5k	See 3% A	C Reactor	KDRA3L	9.6A / 2770uH	KDRA3H	8A / 3980uH
7.5	11	12		e Fusible Discor		30	20	200k	5k		C Reactor	KDRA4L	14A / 1680uH	KDRA4H	12A / 3000uH
10	14	15	Se	e Fusible Discor	nnect	30	25	200k	5k	See 3% A	C Reactor	KDRA5L	14A / 1290uH	KDRA5H	14A / 2232uH
15	22	23	40	22k	5k	60	40	200k	5k	See 3% A	C Reactor	KDRB2L	30A / 912uH	KDRB2H	27A / 1690uH
20	28	29	50	22k	5k	60	50	200k	5k	See 3% A	C Reactor	KDRB1L	30A / 694uH	KDRC3H	27A / 1210uH
25	34	35	60	22k	5k	60	60	200k	5k	See 3% A	C Reactor	KDRD1L	50A / 569uH	KDRC1H	35A / 980uH
30	40	41	70	22k	5k	100	70	200k	5k	See 3% A	C Reactor	KDRD2L	45A / 469uH	KDRE2H	45A / 850uH
40	54	55	90	22k	5k	100	90	200k	5k	See 3% A	C Reactor	KDRC1L	55A / 387uH	KDRF4H	60A / 581uH
50	65	68	100	22k	5k	100	100	100k	100k	See 3% A	C Reactor	KDRF2L	65A / 295uH	KDRF1H	85A / 465uH
60	80	82	125	25k	5k	200	125	100k	100k	See 3% A	C Reactor	KDRF4L	77A / 227uH	KDRF2H	77A / 408uH
75	105	107	200	35k	10k	200	175	100k	100k	See 3% A	C Reactor	KDRF3L	110A / 196uH	KDRH2H	100A / 315uH

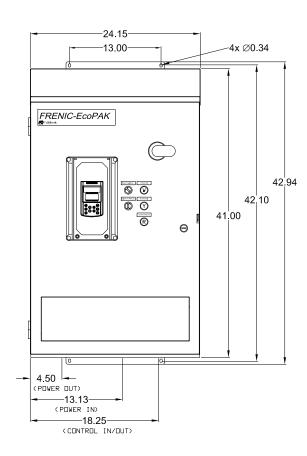
FRENIC-EcoPAK, UL/NEMA Type 3R Basic Bypass Opt. 100k SCCR [Code "K"] - Electrical Data

	Detect	Detect	F 11.1 .		Facility Bire	Complete	DC R	DC Reactor		ne Reactor	5% AC Lir	5% AC Line Reactor	
Hp Rating	Rated Output Current	Rated Input Current	Fusible Disconnect Amp Rating	Input Fuses Amp Rating	Fusible Disc. w/ Fuses AIC Rating	Assembly AIC Rating w/ Fusible Disc.	Part Number	Ratings Amps / Inductance	Part Number	Ratings Amps / Inductance	Part Number	Ratings Amps / Inductance	
208/230V	AC, 60Hz,	3РН											
2	7.5	9.5	30	15	200k	100k	See 3% AC	Line Reactor	KDRA27L	10A / 1350uH	KDRA26H	10A / 2310uH	
3	10.6	12.6	30	20	200k	100k	See 3% AC	Line Reactor	KDRA28L	12A / 971uH	KDRA28H	11A / 1570uH	
5	16.7	18.7	30	30	200k	100k	See 3% AC	Line Reactor	KDRB22L	19A / 626uH	KDRB25H	17A / 1030uH	
7.5	25	27	60	45	200k	100k	See 3% AC	Line Reactor	KDRB23L	25A / 434uH	KDRB26H	26A / 699uH	
10	31	33	60	50	200k	100k	See 3% AC	Line Reactor	KDRD25L	34A / 342uH	KDRD21H	31A / 554uH	
15	47	49	100	80	200k	100k	See 3% AC	Line Reactor	KDRD24L	48A / 220uH	KDRD22H	47A / 375uH	
20	60	62	100	100	200k	100k	See 3% AC	Line Reactor	KDRD26L	62A / 172uH	KDRC22H	62A / 278uH	
25	75	78	200	125	100k	100k	See 3% AC	Line Reactor	KDRC22L	80A / 138uH	KDRF28H	75A / 226uH	
30	88	91	200	150	100k	100k	See 3% AC	Line Reactor	KDRF24L	100A / 116uH	KDRF25H	92A / 189uH	
460VAC,	60Hz, 3PH	1											
2	3.7	4.7	30	8	200k	100k	See 3% AC	Line Reactor	KDRA1L	6.4A / 5790uH	KDRA1H	4A / 10300uH	
3	5	6	30	10	200k	100k	See 3% AC	Line Reactor	KDRA2L	6A / 4270uH	KDRA2H	6A / 7290uH	
5	7.6	9.5	30	15	200k	100k	See 3% AC	Line Reactor	KDRA3L	9.6A / 2770uH	KDRA3H	8A / 3980uH	
7.5	11	12	30	20	200k	100k	See 3% AC	Line Reactor	KDRA4L	14A / 1680uH	KDRA4H	12A / 3000uH	
10	14	15	30	30	200k	100k	See 3% AC	Line Reactor	KDRA5L	14A / 1290uH	KDRA5H	14A / 2232uH	
15	23	24	60	40	200k	100k	See 3% AC	Line Reactor	KDRB2L	30A / 912uH	KDRB2H	27A / 1690uH	
20	28	29	60	50	200k	100k	See 3% AC	Line Reactor	KDRB1L	30A / 694uH	KDRC3H	27A / 1210uH	
25	34	35	60	60	200k	100k	See 3% AC	Line Reactor	KDRD1L	50A / 569uH	KDRC1H	35A / 980uH	
30	40	41	100	70	200k	100k	See 3% AC	Line Reactor	KDRD2L	45A / 469uH	KDRE2H	45A / 850uH	
40	54	55	100	90	200k	100k	See 3% AC	Line Reactor	KDRC1L	55A / 387uH	KDRF4H	60A / 581uH	
50	65	68	100	100	100k	100k	See 3% AC	Line Reactor	KDRF2L	65A / 295uH	KDRF1H	85A / 465uH	
60	80	82	200	125	100k	100k	See 3% AC	Line Reactor	KDRF4L	77A / 227uH	KDRF2H	77A / 408uH	
75	105	107	200	175	100k	100k	See 3% AC	Line Reactor	KDRF3L	110A / 196uH	KDRH2H	100A / 315uH	

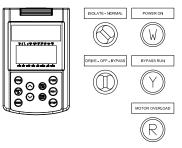
DIMENSIONS PROVIDED FOR ESTIMATING PURPOSES ONLY







ENLARGED VIEW OF DOOR DEVICES



NOTES:

- 1) INSTRUCTION BOOKS: FECA-IN-109 FOR BYPASS & FECA-IN-111 FOR BASIC BYPASS.
- 2) DIMENSIONS ARE IN INCHES.



DESCRIPTION: FRENIC-ECOPAK BYPASS TYPE 3R

2 - 5 HP @ 208/230V

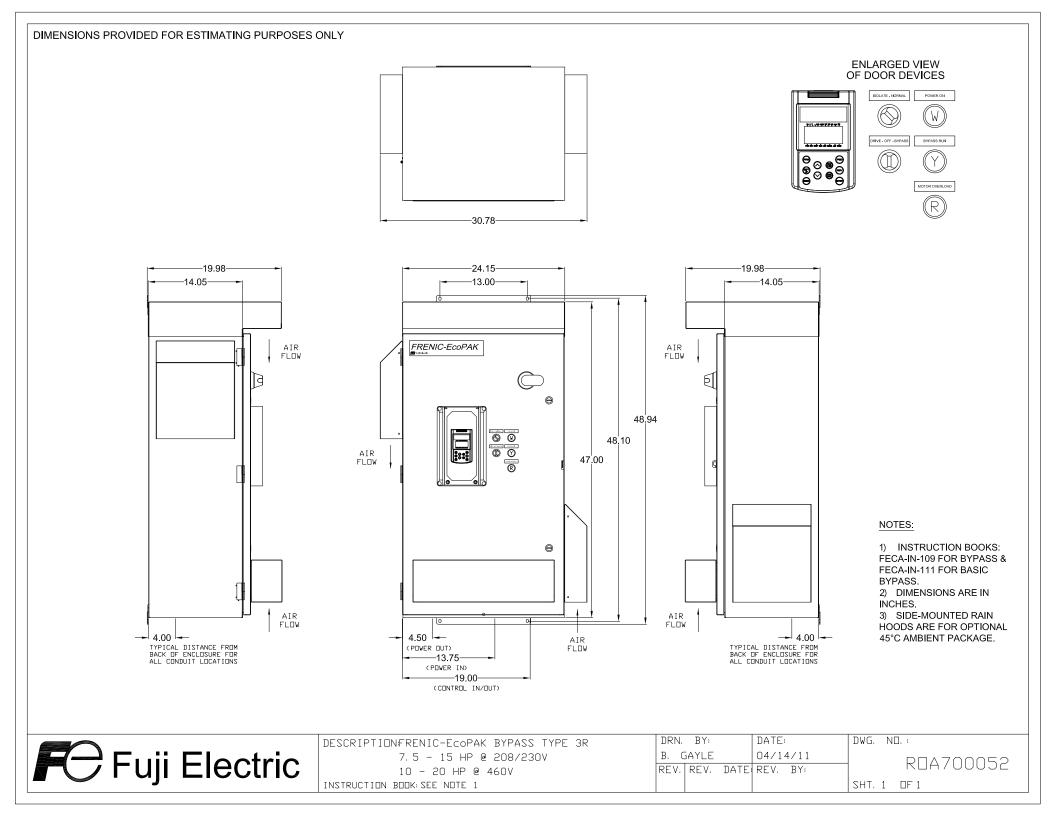
2 - 7.5 HP @ 460V

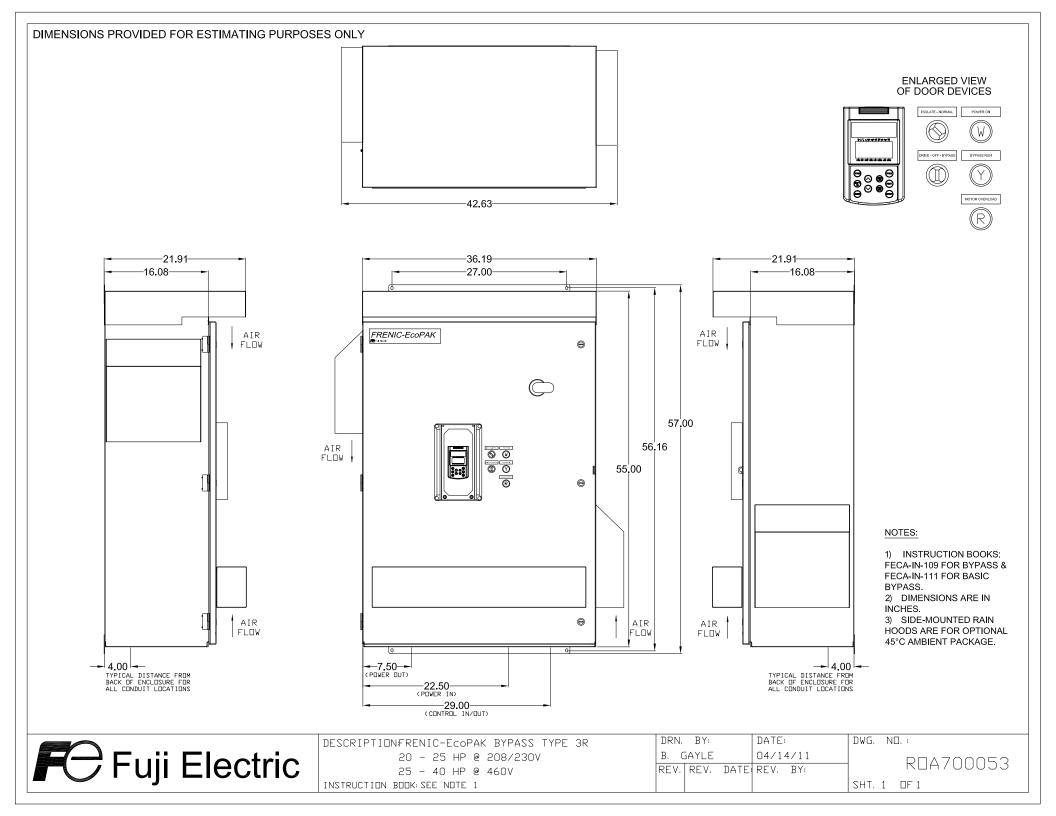
INSTRUCTION BOOK: SEE NOTE 1

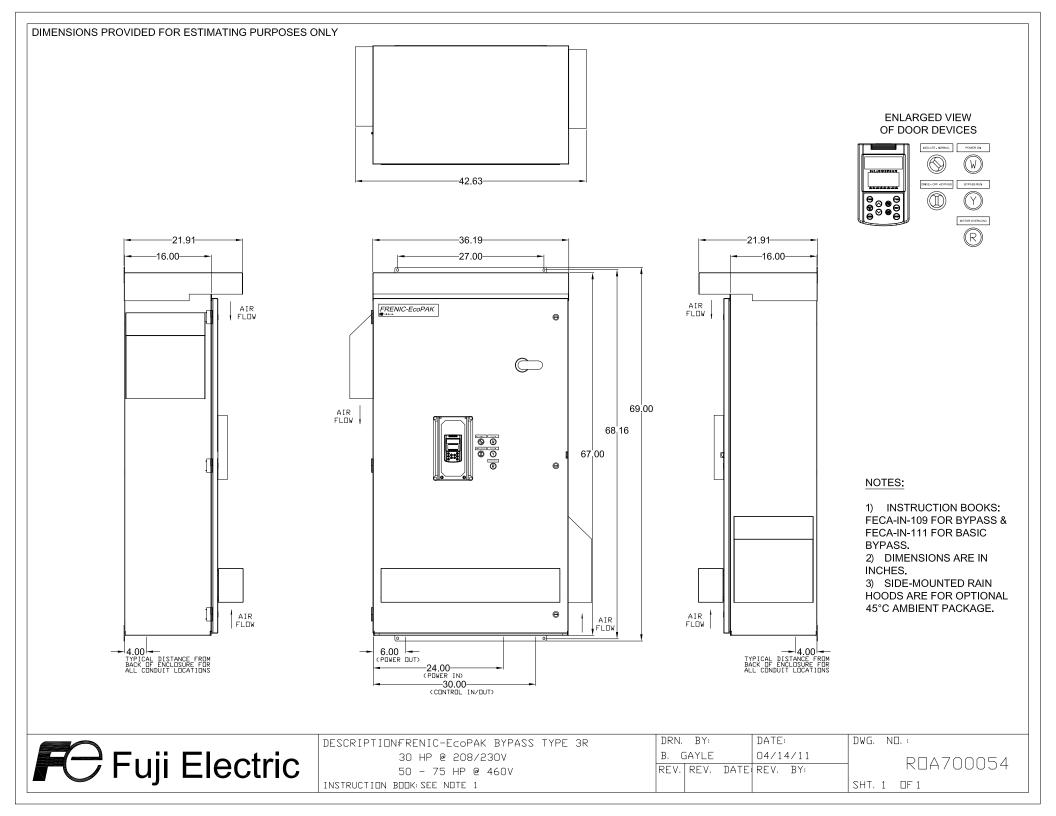
DRN. BY: DATE:
B. GAYLE 04/14/11
REV. REV. DATE: REV. BY:

DWG. NO.: ROA700051

SHT. 1 DF 1







FRENIC-EcoPAK, Basic Bypass - Mechanical Data

Hp Rating	Overall Dimensions - Height x Width x Depth [inches]	Estimated Max. Weight [lbs]	Estimated Max. Watts Loss
	AC, 60Hz, 3PH, UL/NEMA T		
2	42.95 x 24.15 x 17.99	197	229
3	42.95 x 24.15 x 17.99	197	276
5	42.95 x 24.15 x 17.99	201	361
7.5	48.95 x 30.78 x 19.99	250	548
10	48.95 x 30.78 x 19.99	255	660
15	48.95 x 30.78 x 19.99	266	877
20	57.01 x 42.73 x 21.91	335	1145
25	57.01 x 42.73 x 21.91	360	1275
30	69.00 x 42.63 x 21.91	410	1469
460VAC,	60Hz, 3PH, UL/NEMA Type	3R	
2	42.95 x 24.15 x 17.99	196	200
3	42.95 x 24.15 x 17.99	197	258
5	42.95 x 24.15 x 17.99	197	397
7.5	42.95 x 24.15 x 17.99	203	427
10	48.95 x 30.78 x 19.99	247	632
15	48.95 x 30.78 x 19.99	250	760
20	48.95 x 30.78 x 19.99	263	918
25	57.01 x 42.73 x 21.91	304	1074
30	57.01 x 42.73 x 21.91	310	1236
40	57.01 x 42.73 x 21.91	323	1519
50	69.00 x 42.63 x 21.91	426	1805
60	69.00 x 42.63 x 21.91	437	2090
75	69.00 x 42.63 x 21.91	491	2143