

High Performance Customizable Inverters

Customizable Logic

Up to 200 Steps

048:010 10441		3 11	
(Ourseente Logia) Presenti	56.0.0005	Kele if an day 	
1m1			8
Aller Recent Programmer - 1 (N) Programmer - 1 (N)	1004-1201 2001Aut Page	40 eneri + 10 Pui - 420 Internet enel - 2 To - Personal - 0	
* *		ie	0/PVT Autorheamy3 III/5-FB
distanced formatics () ()	100-100 · per		

Safety Function

Safe Torque Off (STO) Input (Compliant to EN/ISO13849-1, SIL3, PI=e, cat. 3)

PM Motor Control

Sine wave with 180° control by Sensorless Vector control to elevate the control of today's high efficiency, compact Permanent Magnet Motors

Control Inputs/Outputs

- (7) Digital Inputs: X1 – X5, FWD, & REV Programmable, 60 Selectable Functions
- (2) Analog Inputs: (1) - 0 to +10Vdc (1) - 4 to 20mA
- (3) Digital Outputs: (1) Form C Relay (2) Transistor Outputs, 78 Selectable Functions
- (2) Analog Output: Selectable Type: 0 to 10Vdc or 4 to 20mA, 19 Selectable Output Signal Functions
- (2) RS-485 Connections: RJ45 Port, Terminal
- Operator's Keypad with LED Display: Indicating System Operation and Associated Value Conversion, Status of I/O, Operations and Alarms
- Keypad Indications: Operations, Number of times unit placed in operation, Duration and kWh output
- 24Vdc Output Terminal: 100mA Maximum Supply

Motor Control

V/F Control (IM)

Phone: 510-440-1060

- Dynamic Torque Vector Control (IM)
- V/F Control with Slip Compensation (IM)
- V/F Control with Encoder Option (IM)
- Vector Control with Encoder Option (IM)
- Sensorless Vector Control (PMSM)

Safety and Standard

- EN/IS013849-1, SIL3, PI=e, cat. 3/PL:e
- UL 508C, CE, KC
- NEMA 1/UL Type 1 Optional Kit
- UL Single Phase Input
- UL Plenums Rating
- RoHS Directive Compliance

Options

- Remote Keypad with USB port
- Remote Multi-Function Keypad
- Communication Option Adapter
- Heatsink Out Adapter *1
- Din Rail Adapter *2
- NEMA1/ UL Type 1 Kit
- Communication, I/O Option Adapter
- Option Cards
 -DeviceNet
 -Profibus DP
 - -Ethernet/Profinet
- -CANOpen -CC-Link



USB Keypad

-Digital I/O -Analog I/O -RS-485 Dual RJ45 -Encoder 5V -Encoder 12/15V



Multi Function Keypad

*1 Applicable models; 7.5 -30HP: HHD, 10 - 40HP: HND *2 Applicable models; 5HP and less: HHD, 7.5HP and less: HND



Fuji Electric Corp. of America 47520 Westinghouse Drive, Fremont, CA 94539



The FRENIC-Ace is a high performance, full-featured Drive designed to suit a wide variety of applications utilizing Fuji Electric's latest IGBT technology.

Designed using components with a lifespan of 10 years or more, FRENIC-ACE comes standard with Fuji Electric's industry-leading 3 year warranty while providing compact, powerful multi-rated specification solutions for virtually all AC drive applications.

Key Features

- Multiple Power Ratings
- Variety of Vector Control Modes
- Customizable Logic
- PM Motor Control
- Built-In STO input
- Dual channel RS485 Port
- Optional Multi-Function & USB Keypad
- PC software at no cost

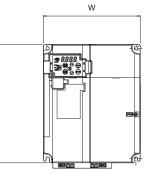
FRENIC-Ace




Specifications & Dimensions

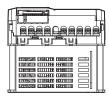
Capacity (HP)	1/8 - 3HP, 1ph 230V (HHD) 1/8 - 30HP, 3ph 230V (HHD) 1/4 - 40HP, 3ph 230V (HND)	Output Frequency Speed Control Range	Max 500Hz 1:1500 IM Vector Control w/encoder	
	1/2 - 30HP, 3ph 460V (HND) 1 - 40HP, 3ph 460V (HND)	Speed Control hange	1:100 IM V/F w/encoder 1:10 PM Sensorless Vector Control	
Overload Capability	HHD: 150% - 1min, 200% - 0.5sec HND: 120%, 1min	Braking Transistor	Built-in	
Input Power	230V Single/Three phase: 200 to 240V, 50/60Hz 460V Three phase: 380 to 480V, 50/60Hz Voltage: +10% to -15% (unbalance 2% or less) Frequency: +5% to -5%	Braking Resistor	Option	
		EMC Filter	Option - Lead Time	
		Ambient Temperature	Standard (Open Type) -10 to +50 °C (14 to 122 °F) NEMA 1/UL Type 1 -10 to +40 °C (14 to 104°F)	
Control	V/f Control V/f Control with Slip Compensation Dynamic Torque Vector Control V/f Control with Encoder (Optional) Vector Control with Encoder (Optional) PM Motor Sensorless Vector Control	Storage Temperature		
		Relative Humidity	-25 to +65°C (-13 to 149 °F) 5 to 95% RH (without condensation)	
		Installation Location	Indoors	
		Altitude	≤ 3,300ft (1,000m), 3,300ft (1,000m) to 9,900ft (3,000m with Derating)	
Output Voltage	Three Phase 200-240V, 380V-480V (with AVR)	Enclosure	NEMA 1/UL Type1 by Option Kit	
Output Stability	Analog setting: +/-0.2% of maximum frequency Digital setting: +/- 0.01% of maximum frequency	Safety	EN / ISO 13849-1:2008, Cat. 3/PL:e	
	(by keypad setting)	Standard	UL / cUL 508C C22.2 No.14, CE, RoHs, GOST-R, KC	

Nominal HP Rating		Rated Current (Amps)		Model Number	Dimensions W x H x D	Weight				
HND (VT/LD)	HHD (CT/HD)	HND (VT/LD)	HHD (CT/HD)		(inches)	(lbs)				
· · · · ·	230VAC - 1-Phase Input									
-	1/8	-	0.8	FRN0001E2S-7GB		1.1				
-	1/4	-	1.6	FRN0002E2S-7GB	2.68 x 5.00 x 3.35					
-	1/2	-	3.0	FRN0003E2S-7GB	2.68 x 5.00 x 4.21	1.3				
-	1	-	5.0	FRN0005E2S-7GB	2.68 x 5.00 x 5.98	2.0				
-	2	-	8.0	FRN0008E2S-7GB	4.33 x 5.51 x 6.02	3.5				
-	3	-	11.0	FRN0011E2S-7GB	5.51 X 5.51 X 5.63	4.0				
230VAC - 3	230VAC - 3-Phase Input									
1/4	1/8	1.3	0.8	FRN0001E2S-2GB	0.00	1.1				
1/2	1/4	2	1.6	FRN0002E2S-2GB	2.68 x 5.00 x 3.35					
1	1/2	3.5	3.0	FRN0004E2S-2GB	2.68 x 5.00 x 3.94	1.3				
2	1	6.0	5.0	FRN0006E2S-2GB	2.68 x 5.00 x 5.20	1.8				
3	2	9.6	8.0	FRN0010E2S-2GB	4.33 x 5.51 x 5.63	3.3				
5	3	12	11.0	FRN0012E2S-2GB	4.33 X 5.51 X 5.63					
7.5	5	19.6	17.5	FRN0020E2S-2GB	5.51 x 5.51 x 5.63	4				
10	7.5	30	25	FRN0030E2S-2GB	7.09 x 9.05 x 6.22	11				
15	10	40	33	FRN0040E2S-2GB	7.03 × 3.03 × 0.22					
20	15	56	47	FRN0056E2S-2GB	8.66 x 10.63 x 7.48	18				
25	20	69	60	FRN0069E2S-2GB	0.00 × 10.00 × 7.40	20				
30	25	88	76	FRN0088E2S-2GB	9.84 x 15.75 x 7.68	21				
40	30	115	90	FRN0115E2S-2GB	5.04 X 10.70 X 7.00	22				
460VAC - 3	3-Phase Inp	out								
1	1/2	1.8	1.5	FRN0002E2S-4GB	4.33 x 5.51 x 4.69	2.6				
2	1	3.4	2.5	FRN0004E2S-4GB		3.3				
3	2	5.0	4.2	FRN0006E2S-4GB	4.33 x 5.51 x 5.63	3.3				
5	3	6.3 ^{*1}	5.5	FRN0007E2S-4GB		3.5				
7.5	5	11 ^{*1}	9	FRN0012E2S-4GB	5.51 x 5.51 x 5.63	4.2				
10	7.5	17.5	13	FRN0022E2S-4GB	7.09 x 9.05 x 6.22	11				
15	10	23	18	FRN0029E2S-4GB	1.03 × 3.03 × 0.22	11				
20	15	31	24	FRN0037E2S-4GB	8.66 x 10.63 x 7.48	18				
25	20	38	30	FRN0044E2S-4GB	0.00 × 10.00 × 7.40	20				
30	25	45	39	FRN0059E2S-4GB	9.84 x 15.75 x 7.68	21				
40	30	60	45	FRN0072E2S-4GB	0.01 × 10.70 × 7.00	22				



т







FEA-ACDR-DS-100

*1 Allowable temperature 40°'C (104°F) or less

