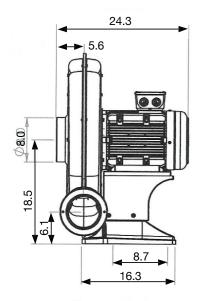
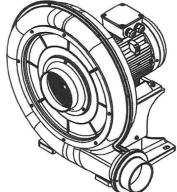


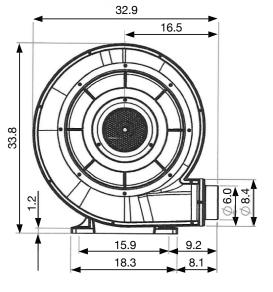
FDC010A-7W

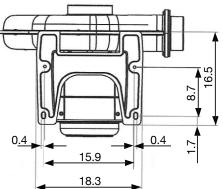
Direct Drive Turbo Blower

Unit: Inch





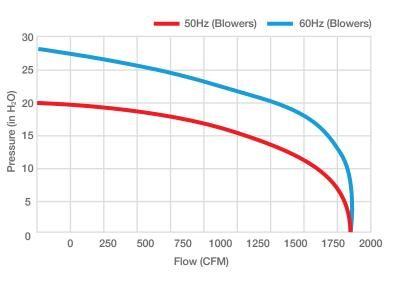




Pressure

Specifications

Model	FDC-100A-7W
Phase	3
Voltage	208~240V
	415~480V
Hz	60
Rated Output HP	10
Rated Current Amps	30/15
Max Pressure in H2O	28.5
Max Air Flow CFM	1870
In/Out (Inch)	8
Noise Level dB(A)	104.9
Weight (KG)	253.5



Fuji Electric Corp. of America 47520 Westinghouse Dr., Fremont, CA 94539 x-fea-rc-group@fujielectric.com