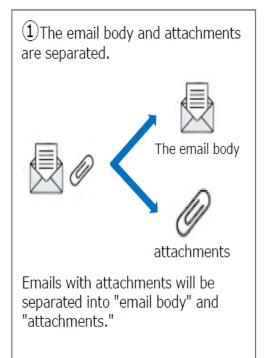
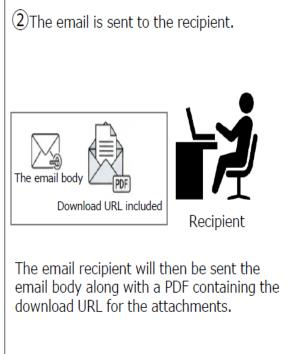



When you receive an email with an attachment from Fuji Electric, the attached files will be automatically detached. You will receive the original email body with a PDF attachment containing a file download URL. You can then authenticate your email address via the URL in the PDF. After entering a verification code, you will be able to download the files.







## **How to Download Files**

## Recipient Operating Procedures



Step 01

Open the pdf file you received to access the download link. Click English, then click on the link. Access the download URL provided in the PDF attached to the email.

Confirm your email address and click "OK." or "Send Verification Code." A verification code will be sent to you in a separate email.

Step 03

Enter the verification code and download the file.

## 日本語 English 繁體中文 简体中文

添付ファイルはHENNGE Secure Transferで送信されました。 以下のURLからダウンロードいただけます。

【ダウンロードURL】https://download.transfer.hennge.com/qLzJCFjEfvGP7b 【ダウンロード期限】2025/07/22 15:53:59 (UTC)

添付ファイルは以下のメールアドレスでのみダウンロードすることができます。 Ipnzac@optonline.net

## 添付ファイル一覧

ファイル名	種類	サイズ
Drives Selection Guide-Print.pdf	PDF	3.1 MB

